# Anea Scale Automatic portable stadiometer

**ISO** 13485:2016

Anea Scale

Anea digital height and weight scale



Technical specification	
Measurements	Height, weight and BMI
Height ranges	90 to 200 cm
Height Unit	Centimeters
Height accuracy	1 mm
Weight ranges	10 to 200 kg
Weight Unit	Kilograms
Weight accuracy	50 grams
Screen type	LCD
Calibration	Automatic
Measurements order	Weight then height
Mechanism	Sliding-down & foldable
Handheld device transport	Light and easy
Material	Aluminum, glass and ABS
Equipment wight	12.5 kg
Adaptor	Input: 220 v, Output: 12 v

210 cm	133 cm 70 cm
	36 cm ← ↑
136cm	53 cm 4 T

# Specificatications of Anea digital height and weight scale

- Suitable for children and adults (2years old and above)
- The possibility of creating a profile and accessing the previous history of using the device by scanning the QR code
- · LCD display with the ability to simultaneously display height, weight and BMI (body mass index)
- Accurate measurement of height by touch bar with ergonomic design and accurate weight measurement sensor
- Sliding and folding system for easy handling
- Connect to Anea scanner via Bluetooth
- · Very light with easy installation

220

10

200

190

180

170 ·

60 -

50 -

40 -

30

20 -

110

00

60

50

40

30

20

10

## Steps to work with Anea's digital height and weight measuring device

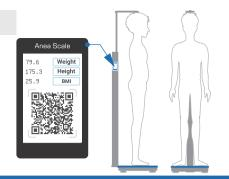
Placement on the scale

Carrying out weighing operations

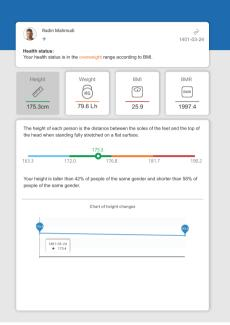
Height measurement automatically


Display height, weight and BMI on the screen

Reporting by scanning the QR code of the display and registering in the Anea Cloud system



#### **Anea Cloud Software**







#### Anea Cloud system

- Unlimited storage of performed analysis
- . Show the health status of the person
- . Chart of height, weight and BMI changes
- The ability to create a user profile
- Display BMI (body mass index)
- Weight display
- Display BMR (Basal Metabolism)
- Height display
- Body norm charts

#### Different parts of the software

### BMI (body mass index):

- Graph of individual BMI changes in different periods of time
- BMI display and analysis

#### Display weight:

- Analyzing the individual's weight and displaying the ideal weight
- Chart of weight changes

#### height display:

- Analysis of a person's height compared to other people of the same gender and age
- · Chart of height changes

#### **Show BMR**

